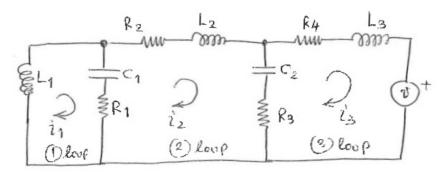
Thomas Berger,

George Halikias and **Nicos Karcanias** (City University London)

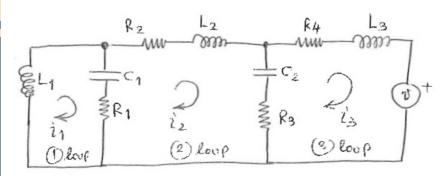
Institute of Mathematics, Ilmenau University of Technology

London, February 22, 2012

Example: electrical RLC network



Example: electrical RLC network



$$Z(s)i(s) = v_s(s),$$

$$Z(s) = s^{-1} \begin{bmatrix} \frac{1}{C_1} & -\frac{1}{C_1} & 0\\ -\frac{1}{C_1} & \frac{1}{C_1} + \frac{1}{C_2} & -\frac{1}{C_2}\\ 0 & -\frac{1}{C_2} & \frac{1}{C_2} \end{bmatrix} + \begin{bmatrix} R_1 & -R_1 & 0\\ -R_1 & R_1 + R_2 + R_3 & -R_3\\ 0 & -R_3 & R_3 + R_4 \end{bmatrix} + s \begin{bmatrix} L_1 & 0 & 0\\ 0 & L_2 & 0\\ 0 & 0 & L_3 \end{bmatrix}$$

Single element changes in electrical networks

Modeling of networks

TECHNISCHE UNIVERSITÄT
ILMENAU

RLC networks: impedance/admittance modeling

$$Z(s)i(s) = v_s(s), \quad Y(s)v(s) = i_s(s)$$

Single element changes in electrical networks

Modeling of networks

TECHNISCHE UNIVERSITÄT

RLC networks: impedance/admittance modeling

$$Z(s)i(s) = v_s(s), \quad Y(s)v(s) = i_s(s)$$

$$Z(s), Y(s): W(s) = sL + s^{-1}C + R$$

impedance modeling (loop analysis):

L: mass, spring, inductor

C: inertor, capacitor

R: damper, resistor

RLC networks: impedance/admittance modeling

$$Z(s)i(s) = v_s(s), \quad Y(s)v(s) = i_s(s)$$

$$Z(s), Y(s): W(s) = sL + s^{-1}C + R$$

impedance modeling (loop analysis):

L: mass, spring, inductor

C: inertor, capacitor

R: damper, resistor

- element present in *i*-th loop (node) \Rightarrow its value is added to (i,i) position of the respective matrix
- element common to i-th and j-th loop (node) \Rightarrow its value is added to (i,i) and (j,j) positions, substracted from (i,j) and (j,i) positions

Single element changes in electrical networks

Problem statement

TECHNISCHE UNIVERSITÄT

$$W(s) = \left\{ \begin{array}{l} \mathsf{RL} \colon sL + R \\ \mathsf{RC} \colon \hat{s}C + R, \ \hat{s} = s^{-1} \end{array} \right\} = sF + G, \quad F = F^\top, G = G^\top$$

$$W(s) = \left\{ \begin{array}{l} \mathsf{RL} \colon sL + R \\ \mathsf{RC} \colon \hat{s}C + R, \ \hat{s} = s^{-1} \end{array} \right\} = sF + G, \quad F = F^\top, G = G^\top$$

$$W(s) = s \begin{bmatrix} L_1 & 0 & 0 \\ 0 & L_2 & 0 \\ 0 & 0 & L_3 \end{bmatrix} + \begin{bmatrix} R_1 & -R_1 & 0 \\ -R_1 & R_1 + R_2 + R_3 & -R_3 \\ 0 & -R_3 & R_3 + R_4 \end{bmatrix}$$

$$W(s) = \left\{ \begin{array}{l} \mathsf{RL} \colon sL + R \\ \mathsf{RC} \colon \hat{s}C + R, \ \hat{s} = s^{-1} \end{array} \right\} = sF + G, \quad F = F^\top, G = G^\top$$

$$W(s) = s \begin{bmatrix} L_1 + L_4 & -L_4 & 0 \\ -L_4 & L_2 + L_4 & 0 \\ 0 & 0 & L_3 \end{bmatrix} + \begin{bmatrix} R_1 & -R_1 & 0 \\ -R_1 & R_1 + R_2 + R_3 & -R_3 \\ 0 & -R_3 & R_3 + R_4 + R_5 \end{bmatrix}$$

$$\begin{split} W(s) &= \left\{ \begin{array}{l} \mathsf{RL:} \ sL + R \\ \mathsf{RC:} \ \hat{s}C + R, \ \hat{s} = s^{-1} \end{array} \right\} = sF + G, \quad F = F^\top, G = G^\top \\ W(s) &= s \begin{bmatrix} L_1 + L_4 & -L_4 & 0 \\ -L_4 & L_2 + L_4 & 0 \\ 0 & 0 & L_3 \end{bmatrix} + \begin{bmatrix} R_1 & -R_1 & 0 \\ -R_1 & R_1 + R_2 + R_3 & -R_3 \\ 0 & -R_3 & R_3 + R_4 + R_5 \end{bmatrix} \\ &= s \begin{bmatrix} L_1 & 0 & 0 \\ 0 & L_2 & 0 \\ 0 & 0 & L_3 \end{bmatrix} + \begin{bmatrix} R_1 & -R_1 & 0 \\ -R_1 & R_1 + R_2 + R_3 & -R_3 \\ 0 & -R_3 & R_3 + R_4 \end{bmatrix} \end{split}$$

$$+s$$
 $\frac{L_4}{(e_1-e_2)(e_1-e_2)}^{\top}+R_5e_3e_3^{\top}$

$$+sL_4(e_1-e_2)(e_1-e_2)^{\top} + R_5e_3e_3^{\top}$$

$$W(s) = \left\{ \begin{array}{l} \mathsf{RL} \colon sL + R \\ \mathsf{RC} \colon \hat{s}C + R, \ \hat{s} = s^{-1} \end{array} \right\} = sF + G, \quad F = F^\top, G = G^\top$$

$$W(s) = s \begin{bmatrix} L_{1} + L_{4} & -L_{4} & 0 \\ -L_{4} & L_{2} + L_{4} & 0 \\ 0 & 0 & L_{3} \end{bmatrix} + \begin{bmatrix} R_{1} & -R_{1} & 0 \\ -R_{1} & R_{1} + R_{2} + R_{3} & -R_{3} \\ 0 & -R_{3} & R_{3} + R_{4} + R_{5} \end{bmatrix}$$

$$= s \begin{bmatrix} L_{1} & 0 & 0 \\ 0 & L_{2} & 0 \\ 0 & 0 & L_{3} \end{bmatrix} + \begin{bmatrix} R_{1} & -R_{1} & 0 \\ -R_{1} & R_{1} + R_{2} + R_{3} & -R_{3} \\ 0 & -R_{3} & R_{3} + R_{4} \end{bmatrix}$$

$$+ s L_{4} (e_{1} - e_{2}) (e_{1} - e_{2})^{\top} + R_{5} e_{3} e_{3}^{\top}$$

$$= s (F + L_{4} b_{1} b_{1}^{\top}) + (G + R_{5} b_{2} b_{2}^{\top})$$

special cases: RC and RL networks $\to W(s) = sL + s^{-1}C + R$ becomes symmetric matrix pencil:

$$W(s) = \left\{ \begin{array}{l} \mathsf{RL:} \ sL + R \\ \mathsf{RC:} \ \hat{s}C + R, \ \hat{s} = s^{-1} \end{array} \right\} = sF + G, \quad F = F^\top, G = G^\top$$

$$W(s) = s \begin{bmatrix} L_{1} + L_{4} & -L_{4} & 0 \\ -L_{4} & L_{2} + L_{4} & 0 \\ 0 & 0 & L_{3} \end{bmatrix} + \begin{bmatrix} R_{1} & -R_{1} & 0 \\ -R_{1} & R_{1} + R_{2} + R_{3} & -R_{3} \\ 0 & -R_{3} & R_{3} + R_{4} + R_{5} \end{bmatrix}$$

$$= s \begin{bmatrix} L_{1} & 0 & 0 \\ 0 & L_{2} & 0 \\ 0 & 0 & L_{3} \end{bmatrix} + \begin{bmatrix} R_{1} & -R_{1} & 0 \\ -R_{1} & R_{1} + R_{2} + R_{3} & -R_{3} \\ 0 & -R_{3} & R_{3} + R_{4} \end{bmatrix}$$

$$+ s L_{4} (e_{1} - e_{2}) (e_{1} - e_{2})^{\top} + R_{5} e_{3} e_{3}^{\top}$$

$$= s (F + L_{4} b_{1} b_{1}^{\top}) + (G + R_{5} b_{2} b_{2}^{\top})$$

here:
$$\det (s(F + \mathbf{x}bb^{\top}) + G)$$
 $b = e_i$ or $b = e_i - e_j, i \neq j$

Single element changes in electrical networks

Problem statement

$$W(s) = s \begin{bmatrix} L_1 + L_4 & -L_4 & 0 \\ -L_4 & L_2 + L_4 & 0 \\ 0 & 0 & L_3 \end{bmatrix} + \begin{bmatrix} R_1 & -R_1 & 0 \\ -R_1 & R_1 + R_2 + R_3 & -R_3 \\ 0 & -R_3 & R_3 + R_4 \end{bmatrix}$$

Root locus problem

(K) TECHNISCHE UNIVERSITÄT

$$W(s) = s \begin{bmatrix} L_1 + L_4 & -L_4 & 0 \\ -L_4 & L_2 + L_4 & 0 \\ 0 & 0 & L_3 \end{bmatrix} + \begin{bmatrix} R_1 & -R_1 & 0 \\ -R_1 & R_1 + R_2 + R_3 & -R_3 \\ 0 & -R_3 & R_3 + R_4 \end{bmatrix}$$

$$\det W(s) = \underbrace{\det W_{L_4=0}(s)}_{=p(s)} + \underbrace{sL_4z(s)}_{}$$

$$z(s) = ((sL_2 + R_2 + R_3)(sL_3 + R_3 + R_4) + sL_1(sL_3 + R_3 + R_4) - R_3^2)$$

Root locus problem

$$W(s) = s \begin{bmatrix} L_1 + L_4 & -L_4 & 0 \\ -L_4 & L_2 + L_4 & 0 \\ 0 & 0 & L_3 \end{bmatrix} + \begin{bmatrix} R_1 & -R_1 & 0 \\ -R_1 & R_1 + R_2 + R_3 & -R_3 \\ 0 & -R_3 & R_3 + R_4 \end{bmatrix}$$

$$\det W(s) = \underbrace{\det W_{L_4=0}(s)}_{=p(s)} + sL_4z(s)$$

$$z(s) = ((sL_2 + R_2 + R_3)(sL_3 + R_3 + R_4) + sL_1(sL_3 + R_3 + R_4) - R_3^2)$$

$$\det W(s) = 0 \quad \Longleftrightarrow \quad 1 + L_4 \frac{sz(s)}{n(s)} = 0$$

Root locus problem

Reformulation as root locus problem [Binet-Cauchy-Theorem]

$$\det (s(F + xbb^{\top}) + G) = \det \left([sF + G, I_k] \begin{bmatrix} I_k \\ sxbb^{\top} \end{bmatrix} \right)$$
$$= g(s; F, G)^{\top} p(sx; b), \qquad x \in \mathbb{R}$$

Reformulation as root locus problem [Binet-Cauchy-Theorem]

$$\det (s(F + xbb^{\top}) + G) = \det ([sF + G, I_k] \begin{bmatrix} I_k \\ sxbb^{\top} \end{bmatrix})$$
$$= g(s; F, G)^{\top} p(sx; b), \qquad x \in \mathbb{R}$$

$$\det\left(s(F+xbb^{\top})+G\right) = \det(sF+G) + sx\,z(s;b)$$

$$1 + x \frac{s z(s;b)}{\det(sF+G)} = 0$$

Single element changes in electrical networks

Root locus problem

$$1+x\frac{s\,z(s;b)}{\det(sF+G)}=0$$
 $x\in\mathbb{R},$ Assumption: G is invertible

ullet all branches of root locus are restricted to the real axis; for x>0 all branches are restricted to the negative real axis

$$1+x\frac{s\,z(s;b)}{\det(sF+G)}=0$$
 $x\in\mathbb{R},$ Assumption: G is invertible

- all branches of root locus are restricted to the real axis; for x>0 all branches are restricted to the negative real axis
- $\exists p < 0 \ \exists \mu \in \mathbb{N}, \mu \ge 2 : \det(sF + G) = \eta(s)(s p)^{\mu} \implies z(s;b) = \zeta(s)(s p)^{\mu-1}$

$$1+x\frac{s\,z(s;b)}{\det(sF+G)}=0$$
 $x\in\mathbb{R},$ Assumption: G is invertible

- all branches of root locus are restricted to the real axis; for x > 0 all branches are restricted to the negative real axis
- $\exists p < 0 \ \exists \mu \in \mathbb{N}, \mu \ge 2 : \det(sF + G) = \eta(s)(s p)^{\mu} \Longrightarrow z(s;b) = \zeta(s)(s p)^{\mu-1}$
- $\operatorname{rk}(F + bb^{\top}) = \operatorname{rk} F + 1 \implies \operatorname{deg} \operatorname{det}(sF + G) = \operatorname{deg} z(s; b)$

$$1+x\frac{s\,z(s;b)}{\det(sF+G)}=0$$
 $x\in\mathbb{R},$ Assumption: G is invertible

- all branches of root locus are restricted to the real axis; for x > 0 all branches are restricted to the negative real axis
- $\exists p < 0 \ \exists \mu \in \mathbb{N}, \mu \ge 2 : \det(sF + G) = \eta(s)(s p)^{\mu} \implies z(s;b) = \zeta(s)(s p)^{\mu-1}$
- $\operatorname{rk}(F + bb^{\top}) = \operatorname{rk} F + 1 \implies \operatorname{deg} \operatorname{det}(sF + G) = \operatorname{deg} z(s; b)$
- $\operatorname{rk}(F + bb^{\top}) = \operatorname{rk} F \implies \operatorname{deg} \operatorname{det}(sF + G) = \operatorname{deg} z(s; b) + 1$

$$F + xbb^{\top} = \begin{bmatrix} C_1 + x & 0 \\ 0 & 0 \end{bmatrix}, \quad G = \begin{bmatrix} 1/R_1 & 0 \\ 0 & 1/R_2 \end{bmatrix}$$

Root locus problem

TECHNISCHE UNIVERSITÄT ILMENAU

$$F + xbb^{\top} = \begin{bmatrix} C_1 + x & 0 \\ 0 & 0 \end{bmatrix}, \quad G = \begin{bmatrix} 1/R_1 & 0 \\ 0 & 1/R_2 \end{bmatrix}$$

$$\det(sF + G) + x \, sz(s; b) = 1/R_2(s(C_1 + x) + 1/R_1)$$

$$p(x) = -1/(R_1(C_1 + x))$$
:

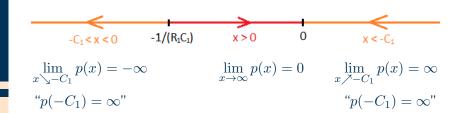
Root locus problem

TECHNISCHE UNIVERSITÄT

$$F + xbb^{\top} = \begin{bmatrix} C_1 + x & 0 \\ 0 & 0 \end{bmatrix}, \quad G = \begin{bmatrix} 1/R_1 & 0 \\ 0 & 1/R_2 \end{bmatrix}$$

$$\det(sF+G) + x \, sz(s;b) = 1/R_2(s(C_1+x)+1/R_1)$$

$$p(x) = -1/(R_1(C_1 + x))$$
:



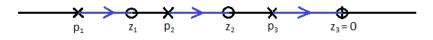
Root locus problem

ČV TECHNISCHE UNIVERSITÄT ILMENAU

Theorem (Behaviour of the root locus)

x > 0:

- p pole of multiplicity $\mu \implies \mu$ or $\mu-1$ of these poles do not change and at most one pole moves to the right
- \exists pole p(x) s.t. $\lim_{x\to\infty} p(x) = 0$
- if $\operatorname{rk}(F + bb^{\top}) = \operatorname{rk} F$:



• if $\operatorname{rk}(F + bb^{\top}) = \operatorname{rk} F + 1$, then an infinite pole becomes finite and moves to the right as x increases



$$F + xbb^{\top} = \begin{bmatrix} C_1 & 0 \\ 0 & x \end{bmatrix}, \quad G = \begin{bmatrix} 1/R_1 & 0 \\ 0 & 1/R_2 \end{bmatrix}$$

Institute of Mathematics, Ilmenau University of Technology

Thomas Berger, George Halikias and Nicos Karcanias (City University London)

Root locus problem

TECHNISCHE UNIVERSITÄT ILMENAU

$$F + xbb^{\top} = \begin{bmatrix} C_1 & 0 \\ 0 & x \end{bmatrix}, \quad G = \begin{bmatrix} 1/R_1 & 0 \\ 0 & 1/R_2 \end{bmatrix}$$


$$\det(sF + G) + x \, sz(s; b) = (sC_1 + 1/R_1)(sx + 1/R_2)$$

$$\det(sF + G) = 1/R_2(sC_1 + 1/R_1) \implies p_1 = -1/(C_1R_1)$$
$$sz(s) = sx(sC_1 + 1/R_1) \implies z_1 = -1/(C_1R_1), z_2 = 0$$

$$p_1 = z_1$$
 $p(x) = -1/(x R_2)$ $z_2 = 0$

x < 0:

- p pole of multiplicity $\mu \implies \mu$ or $\mu-1$ of these poles do not change and at most one pole moves to the left
- if $\operatorname{rk}(F+bb^{\top})=\operatorname{rk}F+1$, then an infinite pole becomes finite and moves to the left on the positive real axis as x decreases, reaching 0 for $x\to -\infty$



• if $\operatorname{rk}(F + bb^{\top}) = \operatorname{rk} F$, then the smallest pole $p_1(x)$ moves to the left towards $-\infty$ and

$$\exists \kappa > 0: \quad \forall -\kappa < x < 0: \ p_1(x) < p_1(0) \land \lim_{x \searrow -\kappa} p_1(x) = -\infty,$$
$$"p(-\kappa) = \infty",$$
$$\forall x < -\kappa: \ p_1(x) > 0 \land \lim_{x \to -\infty} p_1(x) = 0$$

Summary

RLC networks: special cases of RC and RL \rightarrow natural frequencies

Single element changes in electrical networks

Root locus problem

TECHNISCHE UNIVERSITÄT

Summary

RLC networks: special cases of RC and RL \rightarrow natural frequencies single element changes \rightarrow root locus problem $1 + x \frac{s z(s;b)}{\det(sF+G)} = 0$

Single element changes in electrical networks

Root locus problem

TECHNISCHE UNIVERSITÄT

Summary

RLC networks: special cases of RC and RL \rightarrow natural frequencies single element changes \rightarrow root locus problem $1 + x \frac{s z(s;b)}{\det(sF+G)} = 0$

- x > 0: all poles move to the right
 - if $\operatorname{rk}(F + bb^{\top}) = \operatorname{rk} F + 1$, then an infinite pole becomes finite
- x < 0: all poles move to the left
 - if $\operatorname{rk}(F + bb^{\top}) = \operatorname{rk} F + 1$, then an infinite pole becomes finite
 - if $\operatorname{rk}(F + bb^{\top}) = \operatorname{rk} F$, then a finite pole

becomes infinite for a single value of x